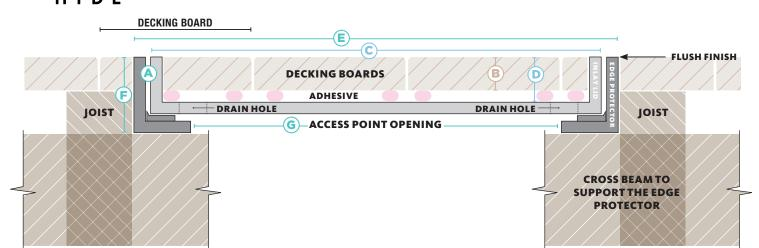


HIDE KIT SERIES


ACCESS COVER IN DECKING BOARDS

CROSS SECTION VIEW OF COMPLETED SKIMMER LID INSTALL IN TIMBER DECKING



HIDE KIT	MATERIAL THICKNESS	INLAY LID		EDGE PROTECTOR FRAME		
PRODUCT ORDER CODE	mm	SIZE	INTERNAL DEPTH	SIZE	EXTERNAL DEPTH	UNDERSIDE OPENING
156mm Access Cover	Kit					
Α	В	С	D	E	F	G
HAC156-20	15-22	150 sq.	23	156 sq.	33	120 sq.
HAC156-30	25-32		33		43	
206mm Access Cove	r Kit					
HAC206-20	15-22	196 sq.	23	206 sq.	33	162 sq.
HAC206-30	25-32		33		43	
256mm Access Cover	r Kit					
HAC256-20	15-22	250 sq.	23	256 sq.	33	222 sq.
HAC256-30	25-32		33		43	
306mm Skimmer and	Access Cover Kit					
HSL306-20	15-22	300 sq.	23	306 sq.	33	252 sq.
HSL306-30	25-32		33		43	
342mm Skimmer and	Access Cover Kit					
HSL342-20	15-22	336 sq.	23	342 sq.	33	288 sq.
HSL342-30	25-32		33		43	
506mm Access Cove	r Kit					
HAC506-20	15-22	500 sq.	23	506 sq.	33	452
656mm Access Cover	r Kit					
HAC656-20	15-22	650 sq.	23	656 sq.	33	602
HAC656-30	25-32		33		43	

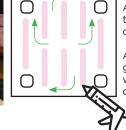




MATERIAL







Note: Apply adhesive to allow for water drainage.

Allow a 2-3mm gap under wood to aid in drainage.


Allow for the extra depth of the Edge Protector frame

Position between joists with a frame Setup to sit flush with top decking



TIMBER DECKING

















HIDE HIDE KIT SERIES

ACCESS COVER

















HIDE SKIMMER LID KIT INCLUDES

SAFETY KEY

A 316L marine grade stainless steel tool, to enable the installed HIDE cover to be safely and easily opened and closed.

HEIGHT ADJUSTER

Used only when additional height is required. Provides 2mm extra height if inlay material is not thick enough to achieve a flush finish with the top of the Inlay Cover.

INLAY LID

A 316L marine grade stainless steel tray which holds the inlay (landscape) materials you've chosen, for example, tile, paver, concrete or decking.

EDGE PROTECTOR

A 316L marine grade stainless steel frame inserted into a recess within the landscaped area. It protects the coping/surrounds from chipping/breakage when the Inlay Cover is opened/closed.

ADHESIVE AND DOCUMENTATION

A one-part adhesive specially developed for a long-term fitting of natural stone and porcelain tiles into the HIDE Inlay Series. Documents consist of comprehensive contractor installation instructions, homeowners warranty and manual.

NO ACID OR CHEMICAL WASH

ACID and chemical washes will cause discolouration and/or rusting on the stainless steel HIDE components. Acid or chemical contact will void the HIDE warranty.

Please scan and read the Care & Maintenance document to better understand stainless steel care.



CARE & MAINTENANCE



HEAD OFFICE

26 Link Drive, Yatala, Qld, 4207 Australia

P: 07 3807 2551

M: 0427 270 560

E: admin@skimmerlids.com.au

W: www.skimmerlids.com.au

PROUDLY MANUFACTURED BY:

SKIMMER LIDS









